
## Creating Relevance Ways to Build Career Awareness K–5

- Conduct a "what do you wear to work" activity to explore clothes, uniforms and equipment required for different careers.
- Have students either wear a hat or draw and decorate a hat that symbolizes a career area.
- Have students draw pictures of jobs around town
- Draw a map of businesses in the town. Have students brainstorm jobs in each business
- Create a collage out of words and pictures that represent self/career interests.
- Play a career clue game—Give clues about career fields and have students guess the career.
- Alphabet Jobs—How many jobs can be named for the letter A, B, C, etc.?
- Career Speakers—Invite parents, grandparents or another significant adult to visit and talk about their career area. If possible, have them bring tools of their work.
- Bag of Careers—Fill a bag with tools or clothing worn or used "on the job" and have students guess the career area. Or, as a class, discuss the career area.
- Career Pathway Bulletin Board—Make enlarged copies of the Career Pathway icons and descriptions. Place them on the board. Talk about careers that belong to each pathway.
- Have a Career Dress-Up Day or Dress-Up area.
- Choose and read various career-focused books during story times.
- Have a Career Day Read-In. Encourage students to bring career-focused books to read.
- Create a career station where students can gather information.
- Create a picture or storyboard showing how grown-ups get jobs.
- Have students brainstorm classroom jobs and create a jobs chart. Students can then rotate through the jobs each week. Examples: Plant Caretaker, Line Leader, Floor Checker.
- Describe a pathway or career during the morning announcements.
- Have the different departments in your building create posters listing their various jobs. Examples: Maintenance, Kitchen, Main Office.


- Add a "jobs people were doing" component to class field trips. Make a list with students when you get back to the classroom.
- Ask students what "good work habits" means. Work on a definition (or examples) and post it in the room.
- When two or more students work on or complete a task together praise their teamwork.
- Help students create a school day time line (what activities happen when). Then have them compare it to a work day time line.
- Complete activities designed to teach conflict management.
- Praise punctuality.
- Enlarge and copy the pathway icons and have students color their favorite one.
- Copy pages from clip art that highlight career areas for students to color.
- Have students create career posters or poems and enter the NCDA Poster and Poem Contest. Information is available at www.ncda.org.



## Creating Relevance Ways to Build Awareness & Explore Careers $6^{th} - 8th$

- Create a career Scavenger Hunt.
- Ask students to draw a family career tree.
- Review a newspaper and identify 10 careers without using the classified job ads.
- Have students write a description of their ideal job.
- Have students think of all the jobs available in the school system.
- Make or purchase career posters to hang in the classrooms or hallways.
- Have a career hat day. Students wear the hat of a specific career field and are ready to describe that career if asked.
- Have available various career magazines, books and articles for students to look at, read, and report on.
- Incorporate a "career sharing moment" during the day. Encourage students to share information.
- Cut out career-related words from newspapers or magazines and discuss them.
- Conduct a "what do you wear to work" activity to explore clothes, uniforms and equipment required for different careers.
- Use the comics to identify 10 different career areas.
- Identify the tools related to a variety of careers and create a display.
- Have students decorate a brown paper bag (large or small) with pictures, drawings, or statements, etc., of careers that interest them.
- Highlight a different pathway and career each week.
- Schedule Lunch and Learn sessions. Invite speakers in during lunch time to talk with students about their career field.
- Career Pathway Bulletin Board—Make enlarged copies of the Career Pathway icons and place them on the board. Talk about a career each day and have students guess what pathway it belongs to.
- Give career highlights or quotes during the morning announcements.


- Have students' interview parents, teachers, businesspersons and other adults about their careers.
- Introduce students to Career Cruising or other web-based career planning sites.
- Have a "Careers and You" booth in the cafeteria. Be available to answer questions students have during lunch.
- Have students do a Labor Market Scavenger Hunt, looking for anything that might indicate a change in employment. Examples: Help Wanted Sign, Store Closing, Store Opening, etc.
- Have students watch Career Pathways Advertisements created by 9 12 students.
- Create a career corner in your classroom or school media center.
- Talk to students about your career path.
- During class field trips have students keep a list of jobs they noticed people doing.
- Have students choose one career area they are interested in and then research at least three other related career areas.
- Have students watch various career focused videos or CD's.
- When students talk about the latest blockbuster movie, ask them to watch the credits at the end. What jobs are listed? Which ones sound interesting?
- Have students create career posters or poems and enter the NCDA Poster and Poem Contest. Information is available at <a href="https://www.ncda.org">www.ncda.org</a>.



## Creating Relevance Ways to Enhance Career Decisions 9–12

- Pick a Theme of the Month or use the NCDA theme for this year. Identify the tools related to a variety of careers and create a display.
- Have students compare today's careers with those they think may occur by 2100 or those from the past (1900's).
- Use the comics to identify 10 different career areas.
- Have students' interview parents, teachers, business persons and other adults to learn more about how they found their careers.
- Ask students to write a paper about the education and skills needed to achieve different career goals.
- Conduct a "what do you wear to work" activity to explore clothes, uniforms and equipment required for different careers.
- Conduct Lunch and Learn Sessions. Invite speakers in during lunch time to talk with students about their career field.
- Pick a broad topic area such as "water" and identify careers related to this topic (Plumber, Ship Captain, Water Treatment Plant Worker, Designer of Jet Skis, Swimming Teacher, etc.).
- Select a product such as "milk" and identify careers related to the product (Farming, Packaging, Trucking, Marketing, etc.).
- Categorize the classified ads into the six Career Pathways.
- Prepare a cost analysis of the training required to enter different careers.
- Ask students to research a favorite subject area that relates to their career aspirations.
- Have students write a paper describing what they don't want to do and why.
- Use Career Cruising or other career planning websites to research a particular career area.
- Review the newspaper classified job ads and discuss the technology required for each job.
- Have students write a description of their ideal job and share with the class.
- Have students make a list of the top 10 job skills needed if students were participating in "Survivor."

- Have students identify 10 unusual or unique careers.
- Have students identify 10 new careers created since their parents or grandparents started working.
- Ask students to draw their Career Pathways logo.
- Have students create and video tape a Career Pathway Advertisement
- Create a mock company or organization and have students assume the career roles needed in the company or organization.
- Post previous student career success stories around the room or building.
- Give "career highlights" during the morning announcements.
- List "Hot Jobs" and "Jobs on the Decline." Ask students why this might be so.
- Bring in a college catalog and have students review the course selections, titles and career fields.
- Ask students to discuss various quotes from a career focus. Example: "Go confidently in the directions of your dreams. Live the life you have imagined."--Henry David Thoreau
- When students talk about the latest blockbuster movie, ask them to watch the credits at the end. What jobs are listed? Which ones sound interesting?
- Have students create career posters or poems and enter the NCDA Poster and Poem Contest. Information is available at www.ncda.org.



## Creating Relevance Career Exploration at Home

- Pay attention to the activities your child likes, books read, shows watched, or how s/he spends free time. Talk about careers related to these.
- When your child says, "I want to be a \_\_\_\_\_ when I grow up," ask them to describe that career. Help them think of related careers. Example: Football Player. Related careers: Sports Writer, Commentator, Trainer, Coach.
- Use clip art to create career coloring pages for your child
- Purchase coloring books that highlight career areas.
- Read children's books to your child that highlight career areas. Examples: "Jobs People Do"; "The Places You Will Go"; "The Jolly Postman"; "What Will I Be?" etc.
- Ask your child to define success. Ask what are ways to be successful.
- Start a discussion with the statement, "What's more valuable time or money?"
- Work Happens—Keep comments positive around children.
- Discuss what activities your child likes or dislikes and why.
- Provide magazines, books and other materials that can help your child learn more about his or her interests.
- Talk about your job(s).
- Talk about the jobs of relatives.
- Create a family career tree together.
- View "Your Child's Career, A Website for Parents" at: http://www.yourchildscareer.org.
- Have your child compare skills learned at school to chores done at home. How do they relate? How are they different?
- While paying bills, explain the jobs/services associated with the various companies.
- While paying bills, explain budgeting.
- Help your child create a budget.
- Have your child create a daily activities time chart. How does that compare to a work day?
- Help your child choose a career area at the beginning of the week and discuss/explore it during the week.

- Ask questions like: Do you like working alone or in a group? Inside or outside? During the day or at night? In a uniform or not? Making things or selling things? Staying near home or traveling? Talking or figuring?
- Go to a movie. Have your child think of different jobs that may be linked to creating the movie.
- Watch TV. What careers do the characters have?
- Watch Cartoons. What careers are shown?
- Secure a library card and use it with your child.
- Take your child to your work site.
- Use the Internet to research a particular career area.
- Visit college campuses on family vacations.
- Seek out companies or organizations that promote tours of their facilities.
- While vacationing, have your child keep a log of jobs they see being done by others.
- While at the latest blockbuster movie, stay and watch the credits at the end. What jobs are listed? Which ones sound interesting to your child?
- Have your child create career posters or poems and enter the NCDA Poster and Poem Contest. Information is available at www.ncda.org.

